





Regional Diagnosis Presentation

GIG Research Institute

Mariusz Kruczek

19 January 2021 InnoHEIs' 3rd semester meeting

Aim and scope of the study



Diagnose the state of the regional innovation ecosystem in the area of research and innovation infrastructure and to identify the main barriers to development and challenges in this area, together with recommendations for further actions.

The analysis carried out in the area of R&I infrastructure in the Silesia Voivodeship has enabled the identification of development challenges in this area

The study applied foresight research methods, referring to the procedures specified in the previously developed model of the Entrepreneurial Discovery Process of the Silesian Voivodeship (PPO WSL).

The surveys and in-depth interviews (IDI) were used. Special focus was put on the actors of the regional innovation ecosystem, i.e. representatives of the organizations of the Silesian Voivodeship that operate research and innovation infrastructure.

These methods have allowed to obtain relevant information on shaping regional innovation policy based on facts/evidence. Other methods used in this study are analysis of existing data, statistical analysis, case studies.





Research approach



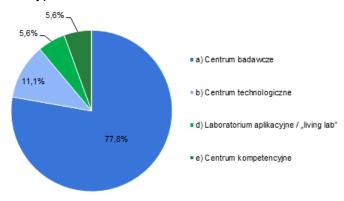
The study was conducted in the following steps:

- analysis and diagnosis of the current state of research and innovation infrastructure in the Silesia Voivodeship,
- identification of the gaps in research and innovation infrastructure in the Silesia Voivodeship,
- Identification of development challenges as well as opportunities of creating policies related to research and innovation infrastructure in the time perspective until 2030,
- analysis of key regional needs in the area of research and innovation infrastructure,
- evaluation of the Silesian Voivodeship potential in the area of research and innovation infrastructure.

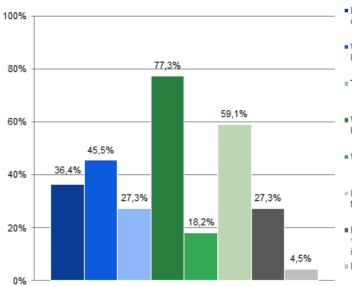
As a result of the diagnostic work, a mapping of research and innovation infrastructures was performed. It was based on the InnoHEIS Innovation Infrastructure Characteristics Matrix and qualitative research (surveys and IDI interviews) in order to obtain information about the state of research and innovation infrastructure directly from representatives of research organizations in the region that are in possession of it.



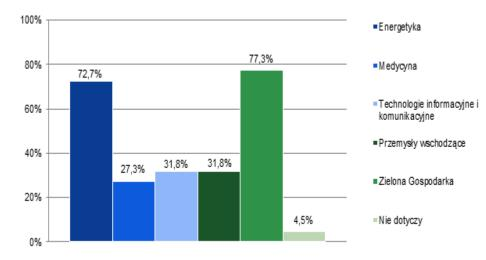
Type of research and innovation infrastructure



Types of innovation services provided by the institutions surveyed



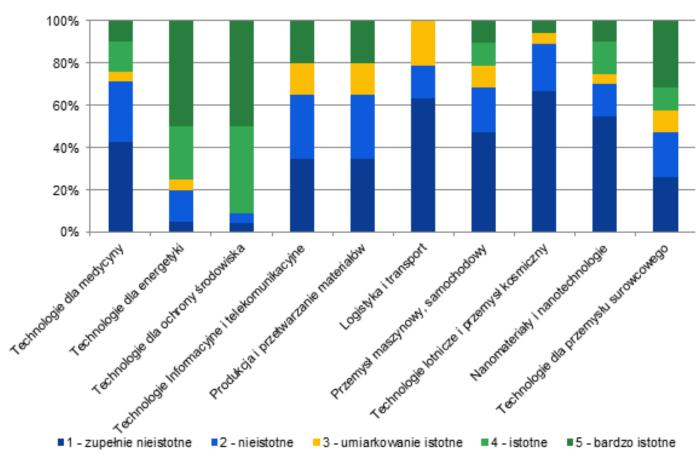
Research and innovation infrastructure and smart specialisations of the Silesia region



- Prawo własności intelektualnej, doradztwo prawne i finansowe
- Wsparcie marketingowe i komercjalizacyjne
- Tworzenie sieci i umiędzynarodowienie
- Wiedza specjalistyczna i usługi badawcze dotyczące produktów
- Wsparcie IT/bazy danych
- Urządzenia do prototypowania i testowania
- Przestrzenie robocze (przestrzenie na wynajem, co-working, biura serwisowe, itd.)
- Możliwości fnansowania i kredytowania





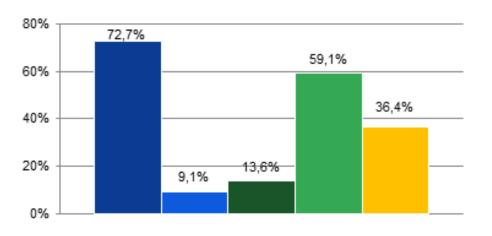


Assessment of the impact of existing research and innovation infrastructure on the development of research and innovation in specific technological areas

Almost 80% of the surveyed organisations conduct industrial research (TRL)

- TRL 2: Technology concept / finding technology applicability,
- TRL 3: Research to validate the concept,
- TRL 4: Verification of technology under laboratory conditions
- TRL 5: Testing (verification) in an environment simulating real world conditions,
- TRL 6: Demonstration of the prototype in near real world conditions.



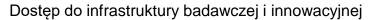


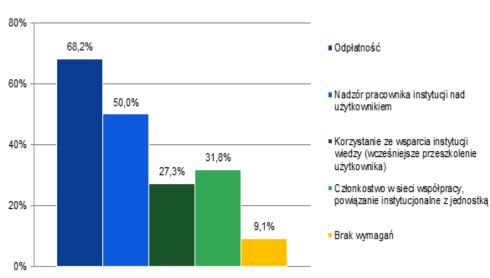
- D ziałalność naukowa, badania własne
- U dostępnianie innym podmiotom do pracy naukowei
- naukowej Działalność dydaktyczna

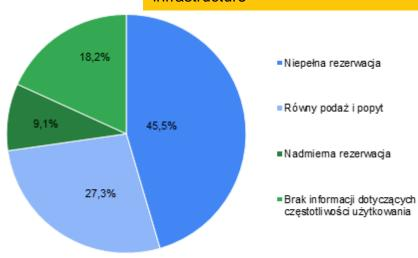
Directions of research and innovation infrastructure use

- Realizacja prac rynkowych
- Współpraca nauki z biznesem

Degree of usage/occupancy of research and innovation infrastructure



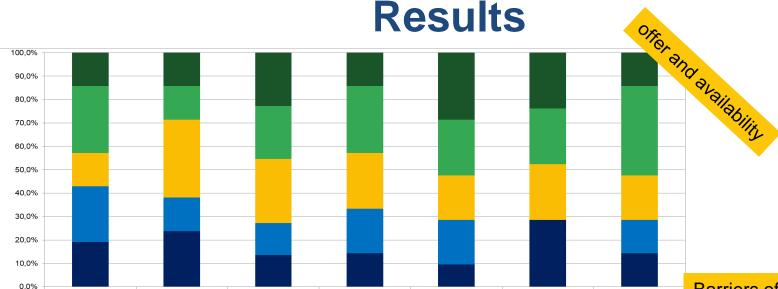




The following problem areas were identified among the potential barriers:

- · offer and availability of existing infrastructure,
- existing support mechanisms,
- resources, activities,





Niska unikatowość

innowacyjnej

3 - umiarkowanie istotne

infrastruktury badawczej i infrastruktury badawczej i

Ograniczony dostęp do

innowacyjnej

■4 - istotne

Emigracja wysoko

wykwalifikowanych

pracowników z

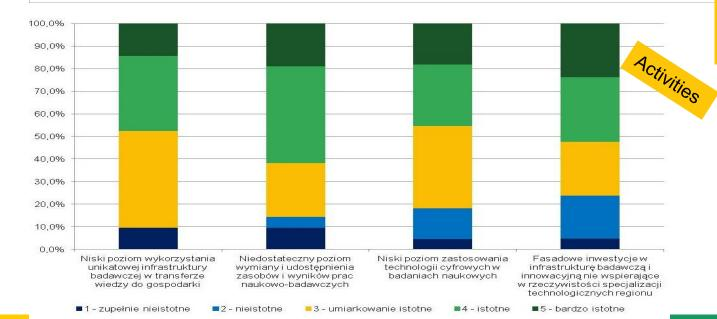
województwa

■5 - bardzo istotne

Brak specialistycznej

wiedzy z zakresu

zarządzania infrastrukturą badawczą Barriers of research and innovation infrastructure management and its use for the development of Smart Specialisations of the Silesian Voivodeship



Rozproszona lokalizacja Niewystarczający poziom

zaawansowania

technologicznego

infrastruktury badawczej i

innowacyjnej

2 - nieistotne

infrastruktury badawczej i

innowacyjnej w regionie

■ 1 - zupełnie nieistotne

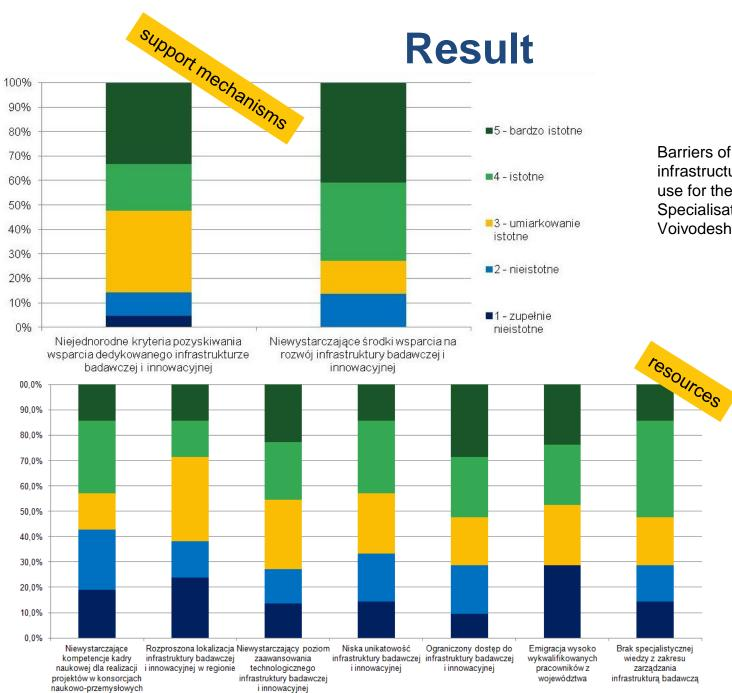
Niewystarczajace

kompetencje kadry

naukowej dla realizacji

projektów w konsorcjach

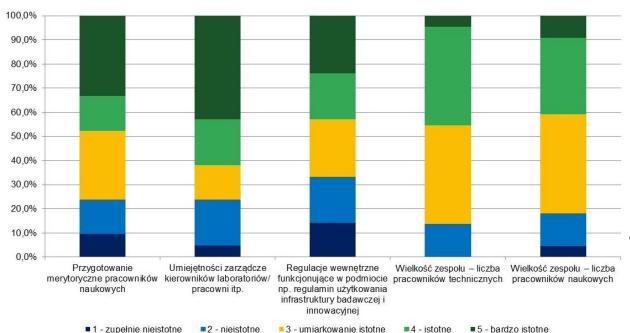
naukowo-przemysłowych





Barriers of research and innovation infrastructure management and its use for the development of Smart Specialisations of the Silesian Voivodeship

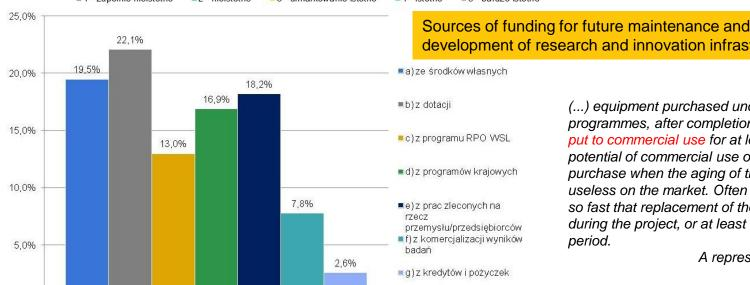




What to develop in the institutions so that research infrastructure can be used more effectively?

(...) there are certain difficulties in obtaining funds for the modernisation or opening and sometimes repair of existing infrastructure elements. Another problem is the need for constant modernisation of the IT infrastructure and maintenance of licences for its continuous operation - which entails fixed costs also not reimbursed in scientific projects.

A representative of the R&D sector



development of research and innovation infrastructure

(...) equipment purchased under the operational programmes, after completion of the project, cannot be put to commercial use for at least 5 years - this gives a potential of commercial use of about 6-8 years from purchase when the aging of the equipment renders it useless on the market. Often the aging of equipment is so fast that replacement of the equipment is necessary during the project, or at least during its maintenance period.

A representative of the R&D sector

Main findings



Mapping in terms of regional smart specialisations has shown that in the Silesia Voivodeship the concentration of resources is in the area of Green Economy 33%, while in the areas of Medicine, Energy it is about 16%. R&D infrastructure is most often located in research units and its development is mainly financed from public funds.

The identification of infrastructure potential carried out as part of the survey proves that in the voivodeship the vast majority of infrastructure is located in research centres (72% on average), which is also confirmed by statistical data.





The remaining part is concentrated in technology centres (13% on average) and few competence centres (8% on average). In contrast, accelerators, transfer centres and other entities have little or no innovation infrastructure due to the nature of their activities

Main findings



- 1. External users of R&D infrastructure are most frequently the business sector (91%) and scientific entities: universities and research institutes (86%).
- 2. Infrastructure managers are aware of the need to extend the range of external users to include foreign users. The degree of usage of R&D infrastructure is diversified, however, there is an incomplete booking of equipment and only about 9% of users overuse existing equipment resources.
- 3. Nearly 20% of the respondents indicated a lack of information regarding the frequency of use and occupancy of the B+I infrastructure.
- 4. The analysis of statistical data proves that the value of R&D equipment in the Silesia Voivodeship in relation to the country is high (6th place in the country).
- 5. The highest gross value of equipment in the voivodship is located in R&D centres in Gliwice and Katowice subregions.
- 6. Apparatus is constantly being developed. Nevertheless, a disadvantageous phenomenon is its increasing level of wear and tear and decreasing replacement outlays.
- 7. The infrastructure usage expressed in the cost of its depreciation is above the national average and is increasing compared to 2013, a 29 % increase was recorded in 2018.



Conclusions - Recommendations InnoHEIs Interreg Europe



No.	Proposal	Recommendation	Implementation
1	Lack of complete knowledge on R&D infrastructure in the region, including the lack of identification of key (strategic) infrastructure from the point of view of RIS and IDP implementation	Inventory of regional key infrastructure - development of a digital regional map of R&D infrastructure	Implementation of a project dedicated to the inventory and digitisation of knowledge on regional R&DI infrastructure
2	Lack of funding for maintenance and replacement of regional R&D infrastructure	Creation of a regional fund to support R&D infrastructure	Identification of appropriations within the funds and/or targeted grants received
3	Different rules for access to B+I infrastructure resulting from internal regulations of units	Introduction of a uniform framework for access to R&D infrastructure in the region	Initiate inter-organisational dialogue to develop a framework for access to R&D infrastructure
4	Difficulties in accessing B+I infrastructure in inter-organisational relations	Networking of cooperation on access to R&D infrastructure	Animation of cooperation, organisation of mutual study visits, creation of catalogues describing infrastructure and services
5	Limited access to infrastructure produced by projects due to necessity of maintaining durability period	Change in the rules for use of infrastructure created by projects	Change of provisions in competition documentation



Thank you for your attention